1330 ARLINGTON BUSINESS PARK

Theale, Reading RG7 4SA

6,000 - 12,917 Sq Ft Premium Fitted Offices to Let

NEWLY REFURBISHED OFFICE SPACE WITH PANORAMIC LAKE AND PARKLAND VIEWS.







Landscaped park
in a scenic environment



Extensive on-site amenities



Adjacent to the M4

1330 Arlington Business Park is located alongside the M4, just outside of Reading.

Building 1330 currently offers 12,917 sq ft of newly refurbished workspace on the 2nd floor – providing occupiers with generous breakout areas and numerous communal building amenities – ensuring tenant well-being is front and centre.





A CURATED SPACE DESIGNED FOR CONTEMPORARY OPEN PLAN WORKING.

Fully fitted to a high specification – from electric vehicle charging to extensive end-of-journey facilities – Building 1330 has it covered.

SPECIFICATION



Fully fitted plug & play space



WiredScore Gold



2.7m floor to ceiling height



Excellent end-of-journey facilities



Electric vehicle charging



EPC rating 'B'



Semi-exposed services



1:219 sq ft car parking ratio



Remodelled double height reception





BUILDING AMENITY



Access to café and on-site catering



Gym facilities run by Lake Fitness



Access to floating pavilion



Park events programme



Integrated building and park app



49 acres of scenic parkland

THERE'S MUCH MORE TO ARLINGTON BUSINESS PARK.

Building 1330 has access to the on-site scenic floating pavilion and large cafeteria – with catering on-site and plenty of room to take a wander, it offers the perfect environment to relax and recharge.

Additionally, the park has a gym run by Lake Fitness and an events programme to keep things active.



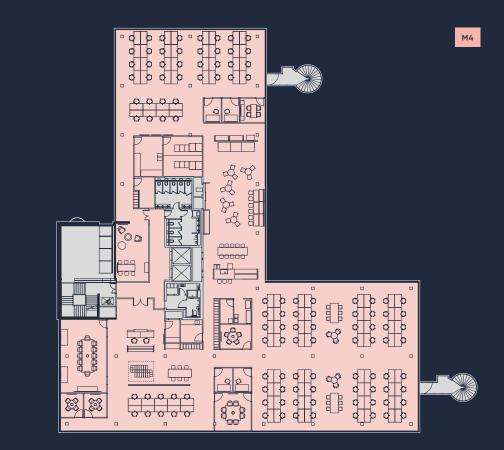
2ND FLOOR - 12,917 SQ FT

WATERSIDE DR

Floor plans not to scale. For indicative purposes only.

AN EFFICIENT AND COLLABORATIVE WORK ENVIRONMENT.





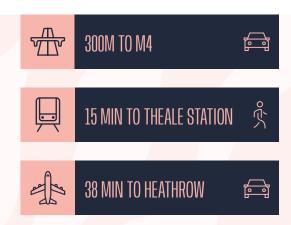
| | Workstations | 114 |
|--|------------------------|-----|
| | 12 person boardroom | 0 |
| | 4 person meeting rooms | 03 |
| | 8 person meeting room | 0 |
| | Reception | 0 |

| person meeting room | 01 |
|---------------------|----|
| eapoint / breakout | 01 |
| Collaboration areas | 03 |
| Games / rec room | 0 |
| Phone booths | 04 |






CONNECTIVITY



TRAVEL IS EASY WHEN YOU'RE A STONE'S THROW FROM THE M4.

Adjacent to the motorway network, and a short walk from Theale Station – travel connections are excellent.

Trains from Theale run into London as well as nearby Reading's town centre where you can enjoy the exciting range of vibrant amenities.







FURTHER INFORMATION

Terms

Upon application.

Viewings

Strictly through the joint sole letting agents:

Tom Fletcher

tom@hatch-re.com 07752 127 413

Charlie Benn

charlie@hatch-re.com 07563 383 443

hatch 0118 933 1303 hatch-re.com

Ollie McLeod

ollie.mcleod@eu.jll.com 07790 562 040



Misrepresentations Act 1967: Whilst all the information is believed to be correct, neither the agents nor the client guarantee its accuracy nor is it intended to form any part of any contract. All areas quoted are approximate.

Designed & Produced by Cre8te - 020 3468 5760 - cre8te.london