

- New high specification logistics unit
- Available Now
- > 104,339 sq ft

- A Net Zero Carbon development
- Grade A First Floor Offices





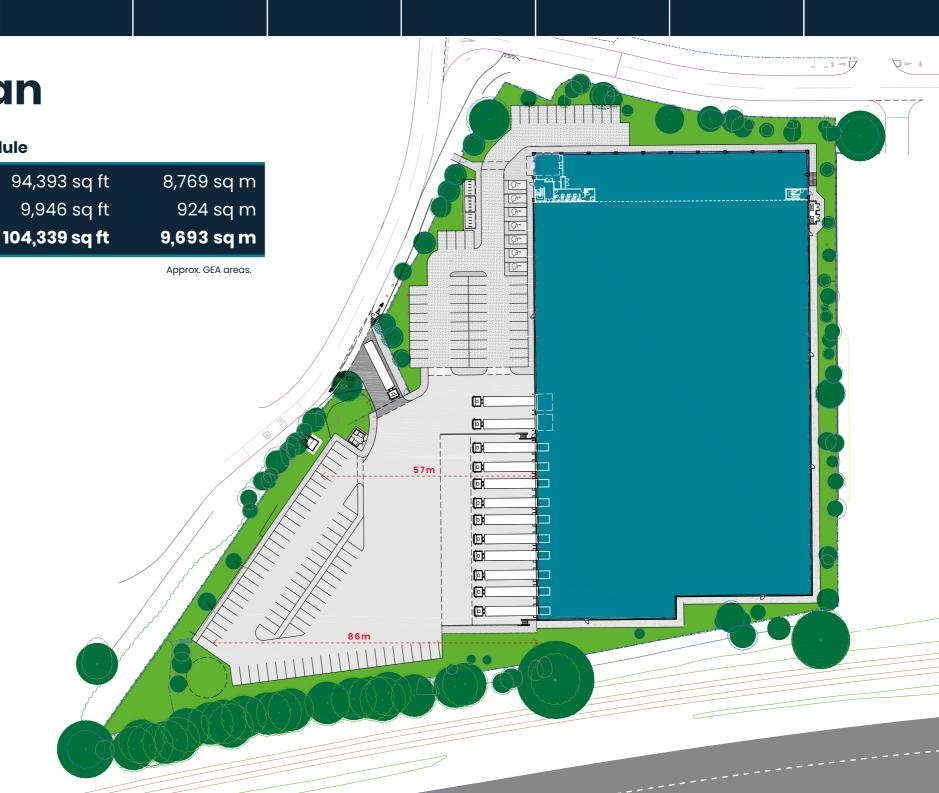
# A Net Zero Carbon development







Total



# Specification 104,339 sq ft

Logistics City Bracknell offers a quality flexible industrial/warehouse unit, built with sustainability in mind and finished to a high standard. With electric loading doors, an impressive floor loading capacity and grade A fitted offices, our unit is built for your business.

# Grade A offices

With comfort cooling as standard

### **Terms**

The unit is available to lease on a fully repairing and insuring basis. Rents and further information are available on request.



# Sustainability

A high standard specification, technology for a Net Zero Carbon (NZC) development to prioritise energy efficiency and reduce operating costs.



Achieved BREEAM Rating Outstanding



Achieved EPC Rating A+



Air-source heat pump



Sustainable construction materials



10% Warehouse and roof lights



Electric vehicle charging



Airtightness keeping warmth in



Landscaped employee breakout spaces



Highly efficient building, reducing costs

# **Built for efficiency**

Reducing environmental impact






# Excellent access to both the M3, M4, and M25 motorways, LC Bracknell provides superb access to the London, South Coast and South East Markets

Benefitting from an established industrial location with strong public transport links and amenities, LC Bracknell is less than 2 miles from the centre of Bracknell. From there national rail links take you to London in less than 1 hour.

- > Grade A warehouse opportunity
- Positioned to serve the South Coast, South East and London Markets
- > 104,339 sq ft
- > Heathrow Airport 30 minutes away
- > Proven location with public transport links and amenities
- Spec build ready to occupy now
- A Net Zero Carbon development and achieved BREEAM Outstanding

Only 6 miles to junction 3 of the M3 and 5 miles to junction 10 of the M4.



### Location



Logistics City, Longshot Lane, Bracknell, RG12 1WB

what3words

focus.bonus.winner



### **Travel Distances**



Destination	Miles	Time
M4 Jct 10	5	10 mins
M3 Jct 3	7	22 mins
M25 Jct 15	24	28 mins
Reading	14	28 mins
Southampton	55	1 hr 11 mins
Central London	38	1 hr 36 mins
Birmingham	117	2 hrs 3 mins



Southampton	61	1 hr 14 mins
Tilbury	90	1 hr 33 mins
London Gateway	92	1 hr 40 mins
Bristol	94	1 hr 36 mins
Dover	109	2 hrs 14 mins

### Airports (by HGV)

Heathrow	20	28 mins
Gatwick	46	1 hr 1 min
Luton	55	1 hr 1 min

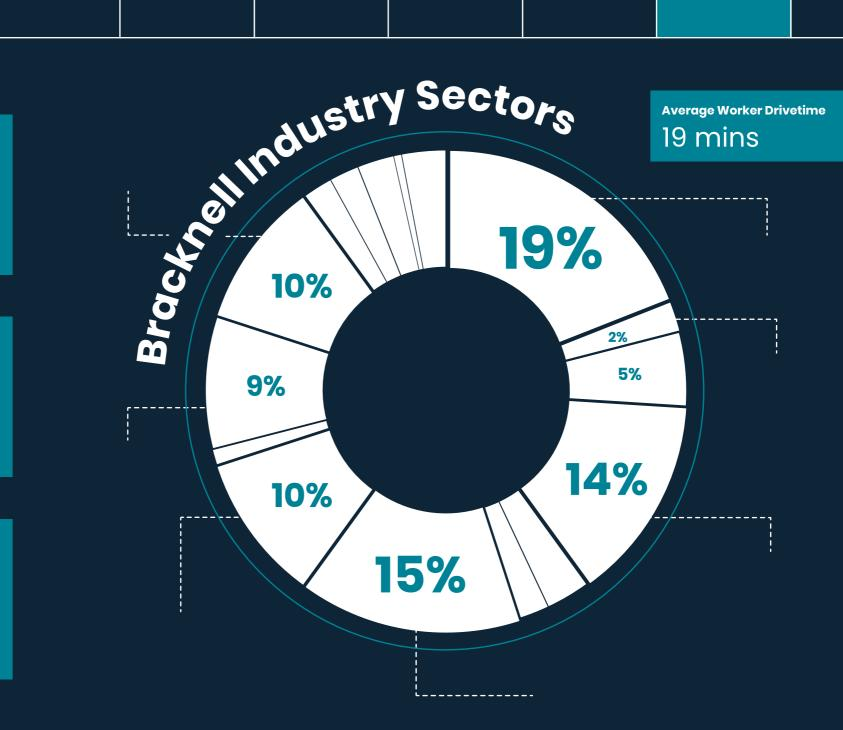
<sup>\*</sup>All figures are approximate values based off Google maps and may include tolls and restricted roads. Figures based off the fastest route suggested.



# Percentage of workforce in Warehousing 3.0% 30 mins 1.7% 60 mins 1.9% 4 hours

Percentage of workforce in Postal & Courier	
1.3%	30 mins
0.8%	60 mins
0.9%	4 hours

Population Coverage	
1,472,363	30 mins
9,463,864	60 mins
57,996,143	4 hours



## **Agents**



### **Alex Schofield**

T 0207 182 2187

M 07971 067 984

E alex.schofield@cbre.com

### **Toby King-Thompson**

M 07919 145652

E toby.kingthompson@cbre.com

### **Nathan Boyle**

M 07554 779939

E nathan.boyle@cbre.com



### **Philip Hunter**

T 0118 933 1303

M 07752 140 927

E philip@hatch-re.com



SBYRF.com

### **Jack Booth**

T 0207 167 3014

M 07739 751 830

E jbooth@sbyre.com

### **Josh Garwood**

T 0207 167 3014

M 07943 176 189

E jgarwood@sbyre.com

All statements contained within these particulars are believed to be correct but their accuracy is not guaranteed and nor do they form part of any contract or warranty. All dimensions, distances and floor areas are approximate and are given for guidance purposes only (September 2024).



